

SOCONSPORTS.COM #SOCONCHAMPS | #SOCONBSB



CHAMPIONSHIP ASEBALL CHAMPIONSHIP ASPROGRAMA

















FAMILY OWNED AND LOCALLY MANAGED SINCE 1958

WWW.HOLSTONGASES.COM (888) 290-0286







MAY 27-30, 2021 FLUOR FIELD

SOCON BASEBALL CHAMPIONSHIP

PRESENTED BY HOLSTON GASES

Fluor Field / Greenville, S.C. / May 27-30, 2021





















Proud to host the Southern Conference.





OFFICIAL BASEBALL OF THE







REARS

Basic information	
Location:	Macon, Ga.
	1833
Enrollment:	9,000
	Bears
	Orange and Black
President:	William D. Underwood
Director of athletics	lim Colo

SoCon Championship titles (2)

2015, 2019

NCAA appearances (4) 2010, 2013, 2015, 2019





HEAD COACH CRAIG GIBSON

(18th season at Mercer)

Alma mater:	Mercer, 1986
Hometown:	Macon, Ga.
SoCon Championship record (appearances):	17-7 (5)
NCAA appearances:	4
• •	

Assistant coaches

Brent Shade	13th season (Defiance, 2001)
Willie Stewart	6th season (UNC Asheville, 2000)
lan Humphrey	5th season (Marshall, 2013)



2021 ROSTER

No.	Name	Pos.	B/T	Ht.	Wt.	CI.	Hometown/previous school
2	Antonio Brown	IF/OF	R/R	5-9	180	Fr.	Vernon Hills, Ill./Vernon Hills
3	RJ Yeager	IF	R/R	6-3	200	Jr.	Lynn Haven, Fla./Mosley
4	Bill Knight	OF	R/R	6-1	195	So.	Perkins, Ga./Burke County
5	Will Bowdoin	RHP	R/R	5-9	170	So.	St. Simons Island, Ga./Glynn Academy
6	Taylor Lobus	RHP	R/R	6-1	190	R-Sr.	Woodstock, Ga./Etowah
7	Garett Delano	IF/RHP	R/R	6-2	215	Gr.	Callahan, Fla./Brown
8	Colby Thomas	OF	R/R	6-0	190	Fr.	Valdosta, Ga./Valdosta
9	David Burke	IF	R/R	6-0	200	Fr.	Roswell, Ga./Roswell
10	Angelo DiSpigna	IF	L/R	6-5	220	So.	Lawrenceville, Ga./Brookwood
11	Le Bassett	IF	L/R	5-10	190	R-So.	Tifton, Ga./Tift County
12	Robert Bennett	LHP	R/L	6-2	210	So.	Lilburn, Ga./Chipola College
14	Jackson Cherry	OF	L/R	5-11	180	Fr.	Forest, Va./Jefferson Forest
15	Ryan Archibald	INF	L/R	6-2	225	So.	Churchville, Md./West Virginia
16	Tanner Hall	LHP	L/L	6-0	210	Sr.	Warner Robins, Ga./Armstrong State
17	Wesley Franklin	IF/RHP	R/R	6-3	210	Fr.	Lilburn, Ga./Brookwood
19	Brandon Michie	IF/OF	L/R	6-1	215	R-Sr.	Brisbane, Australia/North Iowa Area CC
20	Collin Price	C/OF	R/R	6-6	205	So.	Suwanee, Ga./Lambert
22	Trevor Rider	IF	L/R	6-3	185	Fr.	Lula, Ga./East Hall
23	Tommy Green	RHP	R/R	6-2	205	Jr.	Virginia Beach, Va./Palm Beach State
25	Luke Sutko	RHP	R/R	6-4	210	Jr.	Woodstock, Ga./St. Johns River State CC
26	CJ Keckler	C	R/R	6-3	210	So.	Biloxi, Miss./Hinds CC
29	Jordan Ammons	OF	R/R	6-5	225	R-Jr.	Minneapolis, Minn./Cretin-Derham Hall
30	Zach Turner	RHP	R/R	6-2	190	Fr.	Acworth, Ga./North Cobb Christian School
31	Jackson Kelley	RHP	R/R	6-0	185	So.	Marietta, Ga./The Walker School
32	Fred Wilson	LHP	L/L	6-0	170	Fr.	Powder Springs, Ga./Hillgrove
33	Josh Farmer	RHP	R/R	6-3	165	R-So.	Bogart, Ga./North Oconee
34	Trevor Austin	IF	R/R	6-0	175	R-So.	Suwanee, Ga./Home School
36	Garrett Sloan	RHP	R/R	6-4	185	Fr.	Albany, Ga./Terrell Academy
38	James MacCallum	C	R/R	5-11	205	Fr.	Sandy Springs, Ga./Marist School
39	Shep Hancock	RHP	L/R	6-3	225	Fr.	Sharpsburg, Ga./Trinity Christian School
42	David Moore	LHP	L/L	5-10	190	Sr.	Media, Pa./Pittsburgh
44	Caleb Bohn	RHP	R/R	6-4	190	Fr.	Cumming, Ga./Pinecrest Academy
49	Blake Schmitt	C	L/R	6-0	200	So.	Franklin, Tenn./Purdue







Garett Delano • Gr. • IF/RHP

RJ Yeager • Jr. • IF

Brandon Michie • R-Sr. • IF/OF

SAMFORD BULLOGS

Basic information	
Location:	Birmingham, Ala.
Founded:	1841
Enrollment:	5,509
Nickname:	Bulldogs
Colors:	Red and Blue
President:	Dr. Andrew Westmoreland
Director of athletics	Martin Nowton

SoCon Championship titles (2)

*2012, 2018

NCAA appearances (2)

2012, 2018

* later vacated





HEAD COACH CASEY DUNN


(17th season at Samford)

Alma mater:	Auburn, 1999
Hometown:	Birmingham, Ala.
SoCon Championship record (appe	arances):*25-14 (10)
NCAA appearances:	2
* Eight wins from 2011-14 later vacated	
Assistant coaches	
Tony David	17th season (South Alabama, 1995)
Tyler Shrout	8th season (Transylvania, 2006)
Brad Morris	3rd season (Samford, 2012)



2021 ROSTER

No.	Name	Pos.	B/T	Ht.	Wt.	CI.	Hometown/previous school
1	Carson Allison	OF	5-9	165	R/R	Jr.	Phenix City, Ala./Chattahoochee Valley CC
2	Max Pinto	OF	5-11	184	S/R	Jr.	Miami, Fla./Westminster Christian
3	Taylor Garris	SS	6-0	180	R/R	Sr.	Sarasota, Fla./Cardinal Mooney
4	Garrett Howe	INF	5-8	173	L/R	Fr.	Dacula, Ga./Hebron Christian
5	Blake Bortak	OF/LHP	5-11	158	R/L	Fr.	Monroe, Ga./Archer
7	Davis Schwartz	INF	5-10	208	R/R	Jr.	Atlanta, Ga./Chattahoochee Valley CC
9	Ryan Crockett	OF	6-2	216	R/R	Sr.	Wetumpka, Ala./Wetumpka
10	Colton Ledbetter	OF	6-1	212	L/R	Fr.	Hoover, Ala./Spain Park
11	Jalon Long	RHP	6-0	187	R/R	So.	Montgomery, Ala./Autauga Academy
12	Billy Creger	LHP	6-2	206	R/L	Jr.	Franklin, Tenn./Centennial
13	Ayrton Schafer	OF	6-0	217	R/R	Sr.	Collierville, Tenn./Houston HS
14	Brooks Carlson	INF	6-0	190	R/R	Jr.	Mobile, Ala./Faith Academy
15	Carson Eddy	UTL	5-10	165	L/R	Fr.	Birmingham, Ala./Briarwood Christian
16	Towns King	INF	6-0	190	R/R	Jr.	Irvine, Calif./Woodbridge
17	Sonny DiChiara	1B	6-1	235	R/R	So.	Hoover, Ala./Hoover
18	Samuel Strickland	LHP	6-2	218	L/L	Jr.	Birmingham, Ala./Briarwood Christian
19	Joseph Salvo	C	5-10	183	R/R	Fr.	Seabrook Island, S.C./Buford
20	Logan Jones	RHP	6-3	198	R/R	Fr.	Milton, Ga./Milton
22	Zach Hester	RHP	6-0	198	R/R	Sr.	Vidor, Texas/LSU Eunice CC
23	Andrew Bennett	OF/1B	6-4	198	R/R	Fr.	Kennesaw, Ga./Mt. Paran Christian School
24	Kaden Dreier	C	6-2	227	R/R	So.	Brentwood, Tenn./Brentwood
25	Tyler McManus	C	6-0	205	R/R	Jr.	Slidell, La./Delgado CC
28	Carson Hobbs	RHP	6-0	197	R/R	Fr.	Alabaster, Ala./Thompson
29	John Brocklebank	RHP	6-3	195	R/R	Sr.	Waxhaw, N.C./Radford
31	Michael Ross	RHP	6-2	192	R/R	Fr.	Lakeland, Fla./George Jenkins
32	Will David	C	6-1	181	R/R	So.	Atlanta, Ga./St. Pius X Catholic
33	Jacob Cravey	RHP	6-6	232	R/R	Fr.	Andalusia, Ala./Andalusia
34	Carson Cupo	RHP	6-2	228	R/R	Sr.	Leeds, Ala./Briarwood Christian
35	Charles Crosby	RHP	6-2	189	R/R	Sr.	Albany, Ga./Chattahoochee Valley CC
37	Chase Isbell	RHP/INF	6-3	195	R/R	Fr.	Springville, Ala./Springville
38	Mason McCormack	RHP	6-1	219	R/R	Fr.	Tuscambia, Ala./Deshler
39	Hamp Skinner	LHP	5-11	184	L/L	Sr.	Jacksonville, Fla./The Bolles School
41	Gene Hurst	RHP	6-5	217	L/R	So.	Birmingham, Ala./Oak Mountain
44	Graham Dvorak	INF	5-10	190	R/R	Jr.	Windemere, Fla./The First Academy
45	Jesse McCord	RHP	6-1	203	R/R	R-Sr.	Spanish Fort, Ala./Mississippi State









Samuel Strickland • Jr. • LHP

PRISM 4 HEALTH.

Inspired to help you make that birdie

While we can't promise to make you a better golfer, our highly skilled doctors and healthcare team can help you return to top form. As the most preferred orthopedic provider in South Carolina and the official team doctors for the Clemson Tigers and UofSC Gamecocks, our experts in joint replacement and sports medicine offer a full range of innovative services to help you get back to the activities you enjoy. More expertise — to help you be your healthiest you.

PrismaHealth.org/Ortho

The leader in orthopedics.



WESTERN CAROLINA CATAMOUNTS

Basic information	
Location:	Cullowhee, N.C.
Founded:	1889
Enrollment:	12,243
Nickname:	Catamounts
Colors:	Purple and Gold
Chancellor:	Dr. Kelli R. Brown
Director of athletics:	Alex Garv

SoCon Championship titles (10)

1985, 1986, 1987, 1988, 1989, 1992, 1993, 1997, 2003, 2016

NCAA appearances (12)

1985, 1986, 1987, 1988, 1989, 1992, 1993, 1994, 1997, 2003, 2007, 2016





HEAD COACH BOBBY MORANDA

(14th season at Western Carolina)

Alma mater:	Eastern Kentucky, 1986
Hometown:	Palatine, III.
SoCon Championship record (appearances):	17-23 (12)
NCAA appearances:	1

Assistant coaches

Taylor Sandefur	3rd season (Western Carolina, 2014)
Andrew Cox	1st season (Clemson, 2016)
Jeff Lavin	2nd season (Indianapolis, 2017)




2021 ROSTER

No.	Name	Pos.	B/T	Ht.	Wt.	CI.	Hometown/previous school
1	Pascanel Ferreras	R/R	INF	5-10	175	Fr.	Stone Mountain, Ga./Parkview
2	Cody Rech	R/R	C	5-10	185	Fr.	Milton, Ga./Cambridge
3	Ryan Mitschele	R/R	RHP	6-2	185	R-Jr.	Statesville, N.C./South Iredell
4	Zach Ketterman	L/R	INF	6-3	190	Fr.	Biglerville, Pa./Gettysburg Area
5	Will Prater	L/R	INF	6-2	180	Jr.	Dallas, Ga./East Paulding
6	Bryson Parks	R/R	OF	5-11	170	Jr.	Marietta, Ga./Hilgrove
7	Immanuel Wilder	R/R	OF	5-11	180	Jr.	Madison, Ala./James Clemens
8	Christian Sidoti	R/R	RHP	6-0	185	R-Sr.	St. Charles, Ill./Grand Valley State
9	Daylan Nanny	L/L	OF	5-11	180	Jr.	Plainfield, Ind./Arizona Western
10	Eric Wallington	L/L	LHP	6-6	215	So.	Asheville, N.C./T.C. Roberson
11	Gavin Mortenson	R/R	RHP	6-3	180	Fr.	Summerfield, N.C./Northwest Guilford
12	Davis Tyndall	R/R	RHP	6-1	185	So.	Morehead City, N.C./West Carteret
15	Zebby Matthews	R/R	RHP	6-5	210	So.	Cullowhee, N.C./Walters State
16	Nate Stocum	L/L	OF	6-2	180	Fr.	Raleigh, N.C./Sanderson
17	Drew Needham	L/R	INF	6-1	220	Fr.	Liberty, N.C./Providence Grove
18	Justice Bigbie	R/R	OF	6-3	200	Jr.	Chesapeake, Va./Grassfield
19	Daniel Walsh	R/R	INF	5-9	180	Jr.	Chico, Calif./Sacramento City College
20	Cole Beverlin	R/R	RHP	6-3	200	R-Fr.	Port Orange, Fla./Pensacola State CC
21	Zach Franklin	R/R	RHP	6-2	205	R-So.	Marion, N.C./McDowell
22	Corey Bright	R/R	RHP	6-1	170	Fr.	Barbourville, Ky./Knox Central
24	Jacob Corn	R/R	RHP	6-5	225	R-Jr.	Landrum, S.C./Landrum
28	Nick Hyde	R/R	RHP	6-0	180	Fr. M	t. Pleasant, S.C./Oceanside Collegiate Aca.
29	Alec Woodard	L/L	LHP	6-1	175	Fr.	Seneca, S.C./Walhalla
30	Tom Brosnahan	L/R	C	6-3	210	R-So.	Lebanon, Ohio/Harford CC
31	Connor Lee	R/R	C	6-0	180	Fr.	Sanford, Fla./Lake Mary
32	Tristen Campbell	R/R	RHP	6-5	230	R-Jr.	Cheraw, S.C./USC Sumter
33	Seth Graves	S/R	OF	5-8	175	Jr. Ed	lmond, Okla./Northern Oklahoma College
34	Jack Snyder	R/R	RHP	6-1	205	Sr.	Chicago, Ill./Marist
36	Jackson Kirkpatrick	L/R	RHP	6-6	215	Fr.	Madison, N.C./McMichael
38	Luke Robinson	L/R	C	6-3	230	Sr.	McLeansville, N.C./Eastern Guilford
40	Trevor Jones	R/R	1B	6-0	230	Jr.	Murrieta, Calif./Cypress College
43	Dawson Elder	R/R	RHP	6-4	210	Fr.	Taylorsville, N.C./Alexander Central
44	Carson Lowder	R/R	RHP	6-1	210	Fr.	Albemarle, N.C./North Stanly







Will Prater • Jr. • INF

WOFFORD TERRES

Basic information	
Location:	Spartanburg, S.C.
Founded:	1854
Enrollment:	1,750
Nickname:	Terriers
Colors:	Old Gold and Black
President: Director of athletics:	Dr. Nayef H. Samhat
Director of athletics:	Richard Johnson


SoCon Championship titles (1)

2007

NCAA appearances (1)

2007





HEAD COACH TODD INTERDONATO

(14th season at Wofford)

Alma mater:	UNC Asheville, 2000
Hometown:	Phoenix, Ariz.
SoCon Championship record (appearances):	10-14 (7)
NCAA appearances:	0
••	

Assistant coaches


J.J. Edwards	9th season (Sacred Heart, 2010)
Seth Cutler-Voltz	5th season (VCU, 2012)
Matt LaMothe	1st season (Georgia College, 2013)



2021 ROSTER

	No.	Name	Pos.	B/T	Ht.	Wt.	CI.
	1	Matty Brown	INF	B/R	5-8	175	Jr.
	2	Colin Davis	OF	R/R	6-1	190	Sr.
	4	Daniel Hirose	INF	R/R	5-9	155	Fr.
	5	Gunnar Johnson	C	R/R	5-11	175	Fr.
	6	Brennen Dorighi	OF/INF	L/R	6-2	225	Jr.
	7	Trey Yunger	INF	R/R	5-9	175	So.
	8	Jack Renwick	INF	R/R	5-11	175	Fr.
	9	John Dempsey	INF	L/R	5-11	195	Jr.
	10	Lawson Hill	C/INF	R/R	5-10	190	Sr.
	11	Shane Lussier	INF	L/R	6-0	170	So.
	12	Jake Zoller	LHP	L/L	6-2	200	Sr.
	14	Ryan Galanie	IF/OF	R/R	6-2	195	So.
	15	Sam Stratton	LHP	L/L	5-10	160	Fr.
	16	Clay Schwaner	RHP	R/R	6-1	195	Sr.
	17	Elliot Carney	RHP	R/R	6-3	205	Sr.
	19	Luke Stephens	RHP	R/R	6-0	175	So.
	21	Hayes Heinecke	LHP	L/L	6-0	210	Jr.
	22	Aaron Thomas	INF/OF	R/R	6-2	215	Fr.
	23	Owen Parliament	RHP	R/R	6-0	205	Fr.
	24	Dom Agron	LHP	L/L	5-9	160	Jr.
	25	O'Kelly McWilliams IV	RHP	R/R	6-0	180	So.
	26	Zach Byron	LHP	R/L	6-2	190	Fr.
	27	David Yourke	LHP	L/L	6-1	195	Sr.
	28	Andrew Calhoun	C	R/R	5-11	192	Fr.
	30	Nolen Hester	OF	L/L	5-10	175	Jr.
	31	Dalton Rhadans	RHP	R/R	6-4	195	Jr.
	33	Holden Wilder	RHP	R/R	6-3	215	Fr.
	36	Matthew Marchal	RHP	R/R	6-3	210	So.
	38	Ryan Guardino	OF	R/R	6-4	205	So.
	40	Devon Sharts	RHP	R/R	6-0	190	So.
	41	Josh Vitus	RHP	R/R	6-1	197	Sr.
	44	Cameron Gill	C OF	R/R	6-0	195	So.
	45 47	Harris Beckley Dom Marcoccio	RHP	L/R R/R	5-10 6-5	175 195	So. Fr.
Į	47	Zeb Roos	OF	R/K R/L	o-อ 5-11	193	Fr. So.
1	47	YEN UUUS	UE	D/L	J-11	193	

Hometown/previous school Chandler, Ariz./Perry Roswell, Ga./Blessed Trinity Catholic Sammamish, Wash./Skyline Newington, Conn./Newington Cherry Hills Village, Colo./Cherry Creek Atlanta, Ga./IMG Academy Spartanburg, S.C./Dorman Potomac, Md./Georgetown Prep Canton, Ga./Kings Ridge Christian Atlanta, Ga./Greater Atlanta Christian Collegeville, Pa./Spring-Ford Mason, Ohio/Archbishop Moeller Alpharetta, Ga./Alpharetta Peoria, Ariz./Sunrise Mountain Sammamish, Wash./Eastlake Winston-Salem, N.C./R.J. Reynolds Fayetteville, Ga./Starrs Mill Chesnee, S.C./Boiling Springs LaFargeville, N.Y./LaFargeville Covington, Wash./Kentwood Oakton, Va./Flint Hill Cincinnati, Ohio/Milford Staten Island, N.Y./Indiana University HS Irmo, S.C./Chapin Rockwall, Texas/Rockwall Heath Acworth, Ga./North Paulding Johns Creek, Ga./Wesleyan School Greenville, S.C./St. Joseph's Catholic Santa Barbara, Calif./San Marcos Meridian, Idaho/Mountain View Eugene, Ore./Sheldon Alpharetta, Ga./Fellowship Christian Atlanta, Ga./Riverwood Roswell, Ga./Blessed Trinity





St. Louis, Mo./Lindbergh

Colin Davis • Sr. • OF

Elliot Carney • Sr. • RHP

Nolen Hester • Jr. • OF

MORETHANA SPORTS DRINK

ELECTROLYTES ANTIOXIDANTS NO ARTIFICIAL SWEETENERS, FLAVORS OR DYES

OFFICIAL SPORTS DRINK OF














COCA-COLA IS PROUD TO SERVE AS THE OFFICIAL SOFT DRINK OF THE SOUTHERN CONFERENCE



2019 SOCON CHAMPIONSHIP RECA





Mercer third baseman Trevor Austin was named the Walt Nadzak Most Outstanding Player of the 2019 tournament.

GREENVILLE, S.C. - No. 4 seed Mercer jumped out an early 3-1 lead and never looked back to win the second game of the day 9-5 over No. 2 seed Wofford, winning the Southern Conference Baseball Championship presented by Holston Gases at Fluor Field. The title-game appearance was the Bears' fourth in the last five seasons and the title was their first since

Mercer earned the league's automatic bid to the NCAA Regionals.

The Bears' Trevor Austin earned the Walt Nadzak Most Outstanding Player award, going 2-for-3 with two RBIs and one run scored in the game-two win. In the first game of the day, Austin went 3-for-5 with one RBI and two runs scored. Mercer had four all-tournament members in Jackson Kelley (starting pitcher), Alex Crotty (catcher), Austin (third baseman) and Collin Price (outfielder).

Mercer's Andrew Kane earned the Pinnacle Award, which is given to the student-athlete with the highest GPA from the championship team.

Wofford tallied five runs on 10 hits from seven different batters. The Terriers' Reece Maniscalco (relief pitcher) and Mike Brown (outfield) were named to the all-tournament team.

Mercer's Taylor Lobus (2-0) picked up the win, entering the game in the second inning and giving up just one run in 2 2/3. Wofford's Jake Hershman saw his season end with 2-3 record, pitching one inning and striking out one batter.

Wofford's Brett Rodriguez put the Terriers ahead 1-0 in the first inning when he homered to left field. In the bottom of the second, RJ Yeager grounded out to third with runners on the corners to score Crotty with the first run of the inning for the Bears. Kyle Dockus doubled to left center to drive in the second run of the inning and Austin would later single up the middle to score Dockus and put the Bears up 3-1 heading into the third.

The Bear would tack on another in the third on a Wofford error and added two more in the fourth on an Austin groundout and a Kel Johnson double to put them up 6-1 heading into the fifth inning.

The Terriers attempted a comeback in the sixth after scoring one in the fifth. A John Dempsey single to left field, a Colin Davis single to right center, and Andrew Orzel reaching first on a fielder's choice loaded the bases for Zach Hester to fly out to left field and score Dempsey. Later in the inning, Rodriguez would single to center field to score Orzel and Davis to bring the Terriers to within one.

Mercer would tack on three more in the bottom of the eighth to stretch its lead to four and give the Bears their second SoCon championship title.

Earlier in the day, Mercer jumped out to an 8-2 lead after three innings and hung on for a 12-8 win, handing the Terriers their first loss of the tournament and forcing a winner-take-all title tilt later in the afternoon.

Johnson, Kyle Dockus and Austin had three hits apiece as part of Mercer's 14-hit attack. Wofford also tallied 14 safeties, led by Orzel's 4-for-4 effort.

Mercer starter Sawyer Gipson-Long (8-3) collected the win after allowing seven runs, five earned, on 11 hits in 7 innings, striking out eight without issuing a walk. Wofford starter Austin Higginbotham (9-4) took the loss after allowing eight earned runs on eight hits and two walks in 2 innings of work.

NOTE: The 2020 Southern Conference Baseball Championship presented by Holston Gases was canceled due to the COVID-19 pandemic.

2019 SoCon Championship results

May 21 (Tuesday)

G1: #8 Western Carolina 7, #9 The Citadel 3

May 22 (Wednesday) G2: #1 Samford 5, #8 Western Carolina 4 (10 inn.)

G3: #4 Mercer 11, #5 Furman 2

G4: #6 ETSU 4, #3 UNCG 2 G5: #2 Wofford 12, #7 VMI 7

May 23 (Thursday) G6: #5 Furman 9, #8 Western Carolina 7

G7: #3 UNCG 4, #7 VMI 2

G8: #1 Samford 11, #4 Mercer 0

G9: #2 Wofford 2, #6 ETSU 1

May 24 (Friday)

G10: #4 Mercer 9, #3 UNCG 5 G11: #6 ETSU 7, #5 Furman 5

May 25 (Saturday)

G12: #2 Wofford 5, #1 Samford 2 G13: #4 Mercer 11, #6 ETSU 7

G14: #4 Mercer 4, #1 Samford 3

May 26 (Sunday) G15: #4 Mercer 12, #2 Wofford 8 G16: #4 Mercer 9, #2 Wofford 5

2019 Southern Conference Championship **All-Tournament Team**

SP - Jackson Kelley, Mercer

SP - Jesse McCord, Samford RP – Reece Maniscalco, Wofford

C – Alex Crotty, Mercer

1B – Sonny DiChiara, Samford 2B – Will Prater, Western Carolina

SS – Branden Fryman, Samford 3B - Trevor Austin, Mercer

OF - Collin Price, Mercer

OF – Jordan Fucci, Samford

OF – Mike Brown, Wofford DH – John Michael Boswell, Furman

Walt Nadzak Most Outstanding Player Trevor Austin, Mercer, Fr., 3B

Pinnacle Award

(highest GPA on championship-winning team) Andrew Kane, Mercer, Jr., RHP



Mercer outfielder Collin Price earned a spot on the all-tournament team by hitting .333 with a double and two homers in the Bears' seven games.

SOCON CHAMPIONSHIP RECORDS

	Tou	rnam	ent Resu	ılts		Tourname	nt C
Year	Champion (seed)	Games		Average	Site	Team	Ap
1950	Wake Forest	6			Greensboro, N.C.	The Citadel	3:
1951	Duke	4			Greensboro, N.C.		
1952	Duke	7			Raleigh, N.C.	ETSU	2:
1953	Duke	6			Raleigh, N.C.	Mercer	5
1984	Appalachian State (1N)	5			Cullowhee, N.C.	UNCG	1
1985	Western Carolina (2S)	7			Boone, N.C.		
1986	Western Carolina (1S)	6			Cullowhee, N.C.	Samford*	1
1987	Western Carolina (1S)	6			Asheville, N.C.	VMI	1
1988	Western Carolina (1S)	6			Asheville, N.C.	Western Carolina	3.
1989	Western Carolina (1)	7			Asheville, N.C.	Wofford	1
1990	The Citadel (1)	13			Charleston, S.C.	Wolloid	
1991	Furman (4)	13			Charleston, S.C.		
1992	Western Carolina (1)	15			Charleston, S.C.	* later vacated eight win	•
1993	Western Carolina (2)	15			Charleston, S.C.	from 2014) and 2012 title	9
1994	The Citadel (5)	14			Charleston, S.C.		
1995	The Citadel (1)	14			Charleston, S.C.		
1996	Georgia Southern (1)	14	15.205	1.000	Charleston, S.C.		
1997	Western Carolina (1)	14	15,295	1,093	Charleston, S.C.	Walt	·Na
1998	The Citadel (2)	14	22,644	1,617	Charleston, S.C.		
1999 2000	The Citadel (1) Georgia Southern (1)	14 14	26,187 26,300	1,871 1,879	Charleston, S.C.	(SoCo	n Ch
2000	The Citadel (2)	14	27,788	1,879	Charleston, S.C. Charleston, S.C.	1984 Rusty Weaver, AP	Р
2001	Georgia Southern (4)	15	22,696	1,503	Charleston, S.C.	1985 Mike Carson, WC	
2002	Western Carolina (1)	15	20,212	1,313	Charleston, S.C.	1986 David Hyatt, WCl	
2003	The Citadel (3)	15	35,150	2,343	Charleston, S.C.	1987 Clint Fairey, WCU	
2005	Furman (8)	14	26,707	1,908	Charleston, S.C.	1988 Keith LeClair, WC	
2006	College of Charleston (2)	16	28,206	1,763	Charleston, S.C.	,	
2007	Wofford (9)	15	30,834	2,056	Charleston, S.C.		_0
2008	Elon (1)	15	15,144	1,010	Charleston, S.C.	1990 Billy Baker, CIT	
2009	Georgia Southern (2)	14	17,820	1,273	Greenville, S.C.	1991 Brent Williams, Fl	JR
2010	The Citadel (1)	14	21,511	1,537	Charleston, S.C.	1992 Joey Cox, WCU	
2011	Georgia Southern (4)	14	11,860	847	Charleston, S.C.	1993 Phillip Grundy, W	
2012	*Samford (4)	13	18,336	1,410	Greenville, S.C.	1994 Jermaine Shuler,	CIT
2013	Elon (3)	14	8,985	642	Greenville, S.C.	1995 Donald Morillo, C	IT
2014	Georgia Southern (4)	16	6,476	405	Charleston, S.C.	1996 Mark Hamlin, GSI	U
2015	Mercer (1)	15	4,933	333	Charleston, S.C.	1997 JP Burwell, WCU	
2016	Western Carolina (2)	16	8,927	558	Greenville, S.C.	1998 Brian Rogers, CIT	
2017	UNCG (3)	16	9,755	610	Greenville, S.C.	1999 Rodney Hancock	
2018	Samford (2)	15	6,203	414	Greenville, S.C.	2000 Matt Easterday, G	
2019	Mercer (4)	16	8998	562	Greenville, S.C.		130
2020	Not contested due to COVI	D-19				2001 Randy Corn, CIT	
* later va	cated					2002 Brett Lewis, GSU	

		_	_
MDIM	DITAL	GAME	BATTING
INDIVI	DUAL	MAINE	DALLING

Most at-bats: 10, Aaron Attaway (WCU) vs. Elon, 2011; Ross Heffley (WCU) vs. Elon, 2011

Most hits: 6, Tyler White (WCU) vs. Elon, 2011

Most runs: 5, 7 times. Last: Quinn Bower (Elon) vs. College of Charleston, 2013

Most doubles: 3, 5 times. Last: Chase Austin (Elon) vs. Georgia Southern, 2007

Most triples: 2, Matt Raleigh (WCU) vs. VMI, 1991; Jim Morrill (FUR) vs. The Citadel, 1996

Most home runs: 3, Trey Truitt (MER) vs. The Citadel, 2016

Most total bases: 13, Trey Truitt (MER) vs. The Citadel, 2016

Most runs batted in: 8, Heath Quinn (SAM) vs. Wofford, 2015

Most stolen bases: 4, Josh Edgeworth (COFC) vs. Appalachian State, 2000

Highest batting average: 1.000 (5-for-5), John Connolly (WCU) vs. Davidson, 1994; Cory Harrilchak (Elon) vs. College of Charleston, 2008; Alec Paradowski (WOF) vs. Davidson, 2014

Most walks: 5, Sky Overton (FUR) vs. UNCG, 2016

INDIVIDUAL GAME PITCHING
Most innings pitched: 11.0, Rodney Lemonds
(APP) vs. Georgia Southern, 2000



Wofford's Brandon Waring holds SoCon tournament records with 14 hits, five home runs, 31 total bases and 16 RBIs during the 2007 championships.

Tournament Composite Records

Team	App.	Won	Lost	Pct.	Titles
The Citadel	32	73	42	.635	8
ETSU	22	21	42	.333	0
Mercer	5	17	7	.708	2
UNCG	18	27	34	.443	1
Samford*	10	25	14	.641	2
VMI	19	16	36	.308	0
Western Carolina	35	77	55	.583	10
Wofford	11	16	18	.471	1

f later vacated eight wins (three from 2011, four from 2012 and one from 2014) and 2012 title

Walt Nadzak Award

(SoCon Championship MOP)

984	Rusty Weaver, APP	2003	Brian Sigmon, WCU
985	Mike Carson, WCU	2004	Jonathan Ellis, CIT
986	David Hyatt, WCU	2005	Nick Hollstegge, FUR
987	Clint Fairey, WCU	2006	Nick Chigges, CofC
988	Keith LeClair, WCU		Jess Easterling, CofC
989	Paul Menhart, WCU	2007	Brandon Waring, WOF
990	Billy Baker, CIT	2008	Cory Harrilchak, Elon
991	Brent Williams, FUR	2009	Kyle Blackburn, GSU
992	Joey Cox, WCU	2010	Justin Mackert, CIT
993	Phillip Grundy, WCU	2011	Chris Beck, GSU
994	Jermaine Shuler, CIT	2012	Josh Martin, SAM
995	Donald Morillo, CIT	2013	Joe Jackson, CIT
996	Mark Hamlin, GSU	2014	Jason Richman, GSU
997	JP Burwell, WCU	2015	Eric Nyquist, MER
998	Brian Rogers, CIT	2016	Matt Smith, WCU
999	Rodney Hancock, CIT	2017	Tripp Shelton, UNCG
000	Matt Easterday, GSU	2018	Brooks Carlson, SAM
001	Randy Corn, CIT	2019	Trevor Austin, MER
002	Brett Lewis, GSU	2020	Not awarded/COVID-19

Fewest hits (min. 9 inn.): 2, Billy Baker (CIT) vs. Marshall, 1990; Derek Cockrell (WCU) vs. VMI,

Most strikeouts: 20, Rodney Hancock (CIT) vs. Furman, 1999

Fewest walks (min. 9 inn.): 0, 10 times. Last: Adam Scott (WOF) vs. Furman, 2015

Most consecutive scoreless innings: 9, 14 times. Last: Will Gaddis (FUR) vs. ETSU, 2016

INDIVIDUAL TOURNAMENT BATTING
Most at-bats: 30, Collin Price (MER), 2019

Most hits: 14, Brandon Waring (WOF), 2007; Sky Overton (FUR), 2017

Most runs: 13, David Beckley (CIT), 1996; Cory Harrilchak (Elon), 2008

Most doubles: 5, Joey Cox (WCU), 1991; Phillip Coker (COFC), 2004, Cameron Blaquiere (WCU), 2018

Most triples: 2, 17 times. Last: Trevor Austin (MER), 2019

Most home runs: 5, Brandon Waring (WOF), 2007

Most total bases: 31, Brandon Waring (WOF), 2007

Most runs batted in: 16, Brandon Waring (WOF), 2007

Continued on next page

SOCON CHAMPIONSHIP RECORDS

Highest batting average (Min. 10 AB): .769 (10-for-13), Joe Jackson (CIT), 2013

Most stolen bases: 6, Josh Edgeworth (COFC), 2000; Chris Morris (CIT), 2000

Most walks: 8, 5 times. Last: Caleb Robinson (WCU), 2016

INDIVIDUAL TOURNAMENT PITCHING
Most appearances: 6, Jason Richman (GSU), 2014

Most wins: 3, Jason Beverlin (WCU), 1993

Most innings pitched: 18.2, Jim Carragher (GSU),

Lowest earned run average (min. 9 inn.): 0.00, Brian Rogers (CIT), 1998 (13.0 IP)

Fewest hits (min. 9 inn.): 3, Dallas Rhinehart (ETSU), 1992 (9.0 IP); Brian Rogers (CIT), 1998 (13.0 IP); Robbie Huffstetler (APP), 2001 (9.0 IP)

Most strikeouts: 22, Chris Beck (GSU), 2011

Fewest walks (min. 9 inn.): 0, 11 times. Last: Ryan Askew (MER), 2016 (13.0 IP)

Most consecutive scoreless innings: 13.0, Brian Rogers (CIT), 1998; Wes Wrenn (CIT), 2007

Most saves: 4, Nick Hollstegge (FUR), 2005

TEAM GAME BATTING

Most at-bats: 78, Western Carolina vs. Elon, 2011 (20 inn.)

Most hits: 24, Western Carolina vs. The Citadel, 1988

Most hits by a losing team: 18, VMI vs. The Citadel, 1989

Most runs: 25, Samford vs. Wofford, 2015

Most runs by a losing team: 17, Appalachian State vs. Western Carolina, 1986

Most doubles: 8, Georgia Southern vs. Western Carolina, 2003

Most triples: 3, Western Carolina vs. VMI, 1991; Georgia Southern vs. Davidson, 1993; Davidson vs. The Citadel, 1997

Most home runs: 7, Western Carolina vs. The Citadel, 1988

Most total bases: 54, Western Carolina vs. The Citadel, 1988

Most runs batted in: 25, Samford vs. Wofford, 2015

Highest batting average: .531 (17-for-32), Furman vs. Wofford (7 inn.). 2017

Most stolen bases: 7, UNCG vs. Furman, 2002; The Citadel vs. Furman, 2010; Wofford vs. Samford, 2015

Most walks: 13, ETSU vs. Appalachian State, 1986; ETSU vs. Samford, 2017

Most left on base: 20, Western Carolina vs. Elon, 2011 (20 inn.)

TEAM GAME PITCHING

Most innings pitched: 20, Elon vs. Western Carolina, 2011; Western Carolina vs. Elon, 2011

Most strikeouts: 20, The Citadel vs. Furman, 1999; Western Carolina vs. Elon, 2011 (20 inn.) **Most consecutive scoreless innings:** 9, 18 times. Last: Samford vs. Mercer, 2019

Fewest hits: 1, The Citadel vs. VMI, 1994; Georgia Southern vs. Furman, 2000

TEAM TOURNAMENT BATTING

Most at-bats: 250, Mercer, 2019

Most hits: 76, Mercer, 2019

Most runs: 66, Elon, 2008

Most doubles: 18, Mercer, 2019

Most triples: 5, Georgia Southern, 1993; Georgia

Southern, 1995

Most home runs: 14, Western Carolina, 1988

Most total bases: 124, Mercer, 2019

Most runs batted in: 64, Elon, 2008

Highest batting average: .423 (71-168), Elon, 2008

Most stolen bases: 18, The Citadel, 1996

Most walks: 34, Western Carolina, 2016

TEAM TOURNAMENT PITCHING
Best earned run average: 0.75, The Citadel, 1998
(3 ER/36.0 inn)

Fewest runs allowed: 3, The Citadel, 1998



Western Carolina's Korey Anderson struck out 13 batters over three appearances in 2016, helping the Catamounts set a tournament record with 62 strikeouts in six games.

Most complete games: 5, The Citadel, 2004

Most strikeouts: 62, Western Carolina, 2016

Most consecutive scoreless innings: 29.2, Western Carolina, 2003

Most saves: 4, Furman, 2005; Mercer, 2019

Most shutouts pitched: 3, Western Carolina, 2003

TOURNAMENT GAME - TWO TEAMS

Most runs: 35, Western Carolina (18) vs. Appalachian State (17), 1986

Most hits: 39, Elon (21) vs. College of Charleston (18), 2012

Fewest runs: 1, 5 times. Last: Wofford (1) vs. Furman (0), 2015

Fewest hits: 7, Western Carolina (5) vs. Georgia Southern (2), 2003; Georgia Southern (4) vs. Samford (3), 2011

Most doubles: 10, 4 times. Last: Georgia Southern vs. Western Carolina, 2003

Most triples: 3, 5 times. Last: College of Charleston vs. UNCG, 2000

Most home runs: 9, Appalachian State vs. Davidson, 1987

MISCELLANEOUS GAME

Longest game: 20 innings, Western Carolina vs. Flon. 2011

Most runs scored-one inning: 15, Elon vs. Wofford,

Largest Margin of Victory: 21, Samford (25) vs. Wofford (4), 2015

Largest deficit overcome for victory: 9 runs, Western Carolina vs. Appalachian State, 1993

Largest deficit overcome in 9th inning for victory: 3 runs, 5 times. Last: ETSU vs. Western Carolina, 2017

Most double plays turned: 5, 4 times. Last: UNCG vs. Furman. 2011

Most triple plays: 1, Marshall vs. Furman, 1990; UNCG vs. Georgia Southern, 2007; The Citadel vs. UNCG, 2015

MISCELLANEOUS TOURNAMENT Most double plays: 10, Appalachian State, 1984; Georgia Southern, 1992; Mercer, 2019

Most triple plays: 1, Marshall, 1990; UNCG, 2007; The Citadel, 2015

Most extra-inning games: 4, 2010

Most mercy-rule games (instituted 2016): 3, 2017. 2018

TicketSmarter®

Experience the **Power** and **Excitement** of Live Events

Official Partner



Visit TicketSmarter.com today









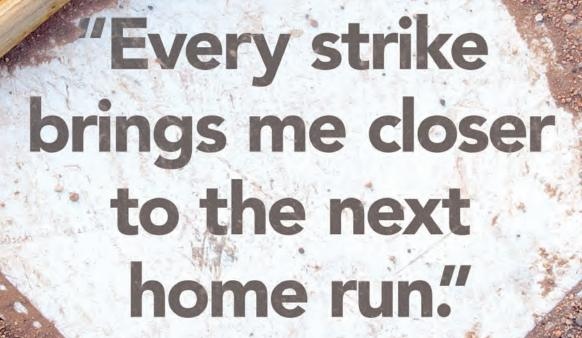








GEICO.COM | 1-800-947-AUTO | LOCAL OFFICE



BABE RUTH

Ingles is proud to support all the great teams this season.

ingles-markets.com