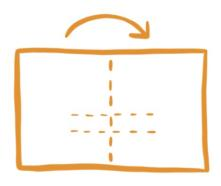
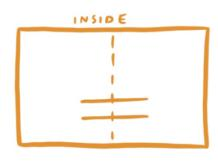
POP-UP PIE CARD



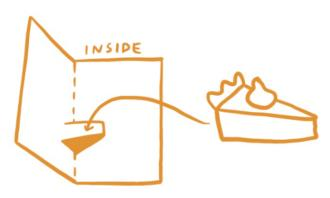
Cut out and fold "You're As Sweet As" card in half.




Cut two slits in the folded card along the spine where indicated lines are.



Open card and pop up the slit so that it folds inward, towards the center of the card.



Cut out pie and glue onto slit. Make sure it's close to the center of the card.



Cut out and fold in half "Guess What!" card.



Glue "Guess What" card to the outside of your other card. This will hide the cut out slit.

GIVE TO A SWEET FRIEND!



