

GRADUATION GARLAND

Cut the graduation shapes and tape them to a piece of string to create a garland to celebrate the graduates in your life! Hang it wherever your heart desires to make any area feel extra fun and magical.

> Print as many copies as needed to complete your garland. Print on cardstock for best results.






GRADUATION GARLAND

Cut the graduation shapes and tape them to a piece of string to create a garland to celebrate the graduates in your life! Hang it wherever your heart desires to make any area feel extra fun and magical.

> Print as many copies as needed to complete your garland. Print on cardstock for best results.



GRADUATION GARLAND

Cut the graduation shapes and tape them to a piece of string to create a garland to celebrate the graduates in your life! Hang it wherever your heart desires to make any area feel extra fun and magical.

> Print as many copies as needed to complete your garland. Print on cardstock for best results.

CUT HERE



ITZEL ISLAS @YAYITZEL